ISMAIL NATIONAL MAHILA (P.G.) COLLEGE, MEERUT

(Affiliated to C.C.S. University, Meerut)
Re-accredited by NAAC with A Grade in 2nd Cycle 2015
ISO Certified 9001:2015; ISO Certified 14001:2015

Analysis of Alumni's feedback regarding Curriculum

Academic Session 2022-23

We are collecting feedback from our Alumni personally. We have designed a special feedback form regarding to the curriculum, course outcomes and other important aspects. we are also collecting feedback from alumni on course content, Teaching learning process and evaluation system. it is the tradition of the college to involve alumni in its activities. We believe that alumni feedback is an important source of information for betterment and development of the institution.

Methodology

The feedback from students on design and review of curriculum was obtained through structured questionnaire which included 12 questions on various aspects of curriculum. A five point Likert scale has been used with weights assigned from 1 to 5 to different levels as follows:

- 1. Strongly Disagree
- 2. Disagree
- 3. Neutral
- 4. Agree
- 5. Strongly Disagree

The Range of each order or level is determined by the following formula: (Highest point in Likert Scale- Lowest point in Likert Scale)/ Number of levels used

Therefore, Range= (5-1)/5=4/5=0.8
Range for 'Strongly Disagree' is

Range for 'Strongly Disagree' is 1.0 to 1.8 Range for 'Disagree' is 1.8 to 2.6

Range for 'Neutral' is 2.6 to 3.4

Range for 'Agree' is 3.4 to 4.2

Range for 'Strongly Agree' is 4.2 to 5.0

Data Analysis and Interpretation 2022-2023

Following is the tabular analysis of each question showing no. of alumni's responses on five point Likert scale, percentage of alumni's responses, weighted score and weighted mean score of each question.

Q.1: - The course was well structured to achieve learning outcomes.

Responses	Strongly Disagree 1	Disagree 2	Neutral 3	Agree 4	Strongly Agree 5	Total
No. of	2	0	3	41	32	78
students						
Percentage	2.6	1100	3.8	52.6	41	100
Weighted	2	470	3	164	160	329
score		-/		(1,1)		
Weighted		ल्या	इट स	1/8/		4.21
Mean Score	1	917	R-	12		

The results to question 1 are presented below in diagram as shown in fig.1

व्यक्टि

1.The course was well structured to achieve learning outcomes. पाठ्यक्रम को सीखने के परिणामों के अनुरूप संरचित किया गया था।

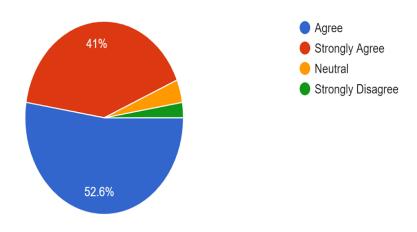


Figure (1)

Q.2: - The course was well organized with respect to subject e. g. teaching hours and subject content etc.

Responses	Strongly Disagree	Disagree	Neutral	Agree	Strongly Agree	Total
-	1	2	3	4	5	
No. of	1	1	1	46	30	79
students						
Percentage	1.3	1.3	1.3	58.2	38.0	100
Weighted	1	2	3	184	150	340
score						
Weighted						4.30
Mean Score						

The results to question 2 are presented below in diagram as shown in fig.2



2. The course was well organized with respect to subject e.g. teaching hours and subject content etc. पाठ्यक्रम को शिक्षण के समय एवं विषय सामग्री के अनुरूप व्यवस्थित किया गया था।

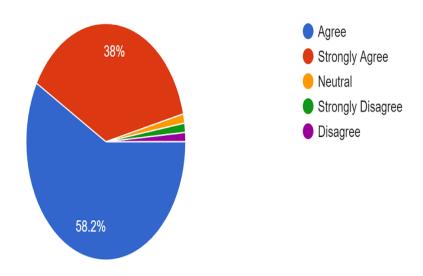


Figure (2)

Q.3: - The curriculum was need based.

Responses	Strongly Disagree	Disagree	Neutral	Agree	Strongly Agree	Total
-	1	2	3	4	5	
No. of	0	1	2	37	38	78
students						
Percentage	0	1.3	2.6	47.4	48.7	100
Weighted	0	2	6	148	190	346
score						
Weighted				· · · · · · · · · · · · · · · · · · ·		4.43
Mean Score						

The results to question 3 are presented below in diagram as shown in fig.3



3. The curriculum was need based. पाठ्यक्रम आवश्यकतानुसार था।

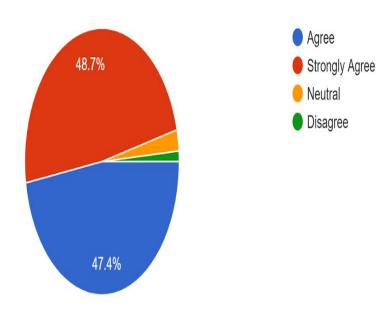


Figure (3)

Q.4: - Learning and reference materials were relevant and useful.

Responses	Strongly Disagree 1	Disagree 2	Neutral 3	Agree 4	Strongly Agree 5	Total
No. of	0	0	4	41	34	79
students						
Percentage	0	0	5.1	51.9	43	100
Weighted	0	0	12	164	170	346
score						
Weighted						4.37
Mean Score						

The results to question 4 are presented below in diagram as shown in fig.4

4. Learning and reference materials were relevant and useful. सदर्भ सामग्री एवं सीखने की सामग्री प्रांसगिक और उपयोगी थी।

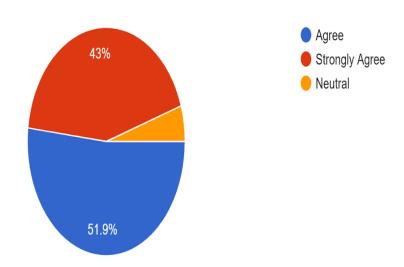
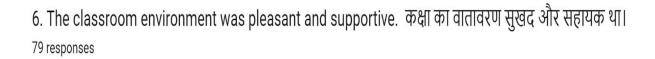


Figure (4)

Q.6: - The classroom environment was pleasant and supportive.

Responses	Strongly Disagree 1	Disagree 2	Neutral 3	Agree 4	Strongly Agree 5	Total
No. of students	1	0	2	29	47	79
Percentage	1.3	0	2.5	36.7	59.5	100
Weighted	1	0	6	116	235	358
score						
Weighted						4.53
Mean						
Score						

The results to question 6 are presented below in diagram as shown in fig.6



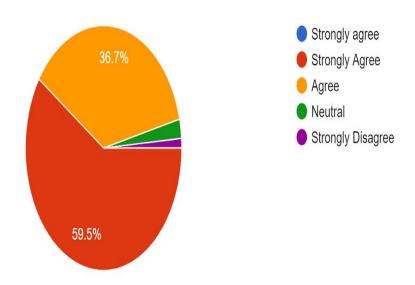


Figure (6)

Q.7: - The curriculum has enhanced your knowledge, skills and competencies.

Responses	Strongly Disagree 1	Disagree 2	Neutral 3	Agree 4	Strongly Agree 5	Total
No. of	0	1	1	42	35	79
students						
Percentage	0	1.3	1.3	53.2	44.3	100
Weighted	0	2	3	168	175	348
score						
Weighted						4.40
Mean						
Score		10	ला स	TAN		

The results to question 7 are presented below in diagram as shown in fig.7

7. The curriculum has enhanced your knowledge, skills and competencies. पाठ्यक्रम ने आपके ज्ञान, कौशल और दक्षताओं को बढ़ाया।

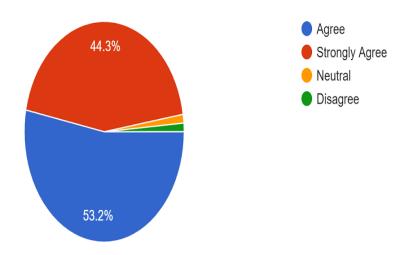


Figure (7)

Q.8: - The prerequisite and basic knowledge of the curriculum was achievable for the employability.

Responses	Strongly Disagree 1	Disagree 2	Neutral 3	Agree 4	Strongly Agree 5	Total
No. of	0	1	9	42	26	78
students						
Percentage	0	11.5	11.5	53.8	33.3	100
Weighted	0	2	27	168	130	327
score						
Weighted						4.19
Mean						
Score						

The results to question 8 are presented below in diagram as shown in fig.8



8. The prerequisite and basic knowledge of the curriculum was achievable for the employability. पाठ्यक्रम का आधार एवं मौलिक ज्ञान रोजगारपरक था।

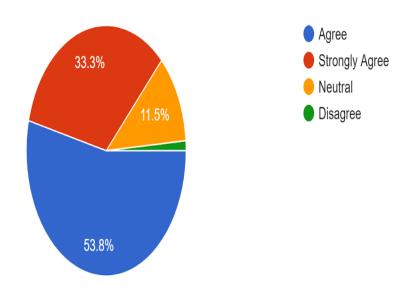


Figure (8)

Q.9: - Design of the curriculum encouraged extra learning or self-learning.

Responses	Strongly Disagree 1	Disagree 2	Neutral 3	Agree 4	Strongly Agree 5	Total
No. of	0	2	5	41	31	79
students						
Percentage	0	2.5	6.3	51.9	39.2	100
Weighted	0	4	15	164	155	338
score						
Weighted						4.27
Mean Score						

The results to question 9 are presented below in diagram as shown in fig.9



9. Design of the curriculum encouraged extra learning or self learning. पाठ्यक्रम के प्रारूप ने अतिरिक्त सीखने एवं अपने आप सीखने को प्रोत्साहित किया।

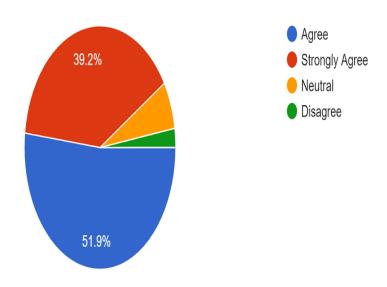


Figure (9)

Q.10: - The course content was adequate in relation to expected course outcomes.

Responses	Strongly Disagree 1	Disagree 2	Neutral 3	Agree 4	Strongly Agree 5	Total
No. of	1	0	3	45	29	78
students						
Percentage	1.3	0	3.8	57.7	37.2	100
Weighted	1	0	9	180	145	335
score						
Weighted						4.29
Mean Score						

The results to question 10 are presented below in diagram as shown in fig.10

10 The course content was adequate in relation to expected course outcomes (Cos). पाठ्यक्रम सामग्री अपेक्षित पाठ्यक्रम के संबंध में पर्याप्त थी।

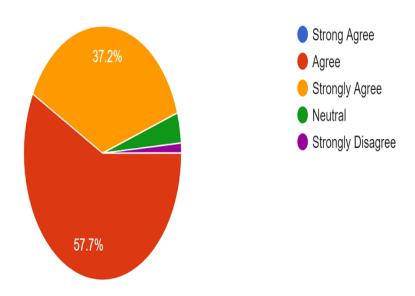


Figure (10)

Conclusion

Following Table and Diagram Present Weighted Mean Score on Various Questions

Table 11: Weighted Mean Score of Questions

Question No.	Statement of the Questions	Weighted Mean Score
1	The course was well structured to achieve learning outcomes.	4.21
2	The course was well organized with respect to subject e.g. teaching hours and subject content etc.	4.30
3	The curriculum was need based.	4.43
4	Learning and reference materials were relevant, updated and appropriate.	4.37
6	The curriculum has enhanced your knowledge, skills and competencies.	4.53
7	The curriculum has enhanced your knowledge, skills and competencies.	4.40
8	The perquisite and basic knowledge of the curriculum was achievable for the employability.	4.19
9	Design of the curriculum encouraged extra learning or self-learning.	4.27
10	The course content was adequate in relation to expected course outcomes.	4.29

Average Weighted Mean Score = 4.33

Table (11) and figure (11) shows that the average of Weighted Mean Score of all questions is 4.33 which lies between Likert range 4.2-5.0, that is the Range for 'Strongly Agree' from which it can be concluded that on an average strongly agree that the curriculum, content and syllabus designed by the college and its future prospects are adequate, updated and relevant to present employment scenario and enhance their knowledge and skills.

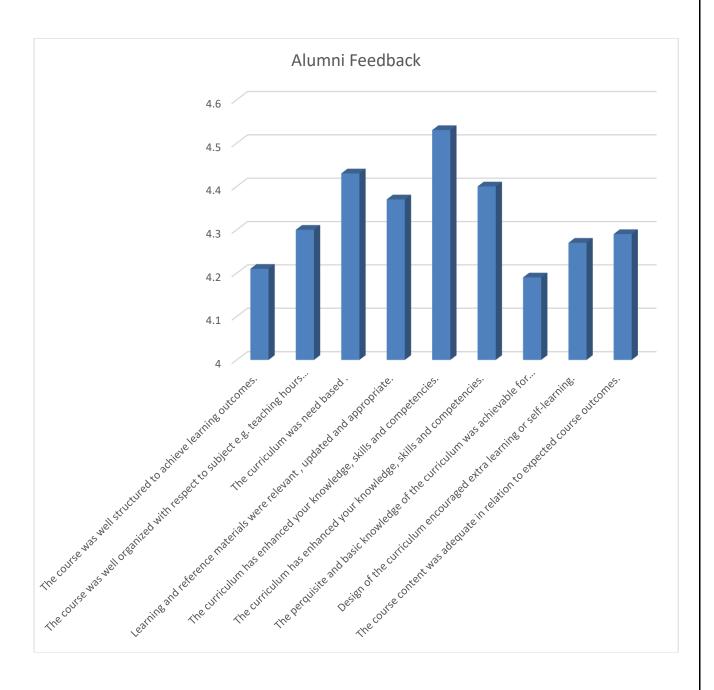


Figure (11)